

8" x 7 7/8" Carbon Steel Heavy Duty Hinge

Model Number: 2125 RH

Material Type: Carbon Steel

Mount: Weld On

Maximum Door Weight: 8,000 LBSMaximum Radial Load: 3,300 LBS

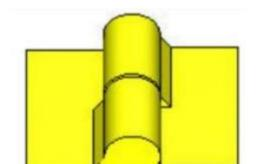
> Approx Width: 7 7/8"

➤ Height: 8"

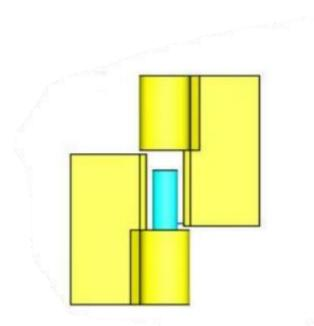
➤ Leaf Thickness: 3/4"

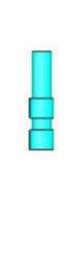
Weight: 23 LBS

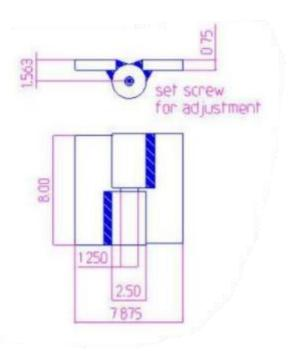
> Finish: Primer



Price: £ 801.9









Kiesler Machine Inc

Contact Info:

info@kieslermachine.uk

Smoother Than The Rest Guaranteed!

Data Provided For Reference Only.