

## 16" x 20 1/4" Heavy Duty Half Mortise Hinge

Model Number: 3000RH Half Mortise

Application: Half Mortise

> Type: Right-Handed

> Material Type: Carbon Steel

> Maximum Door Weight: 40,000LBS

Maximum Radial Load: 25,000LBS

> Mount: Weld on or Bolt on

Approximate Width: 20 1/4"

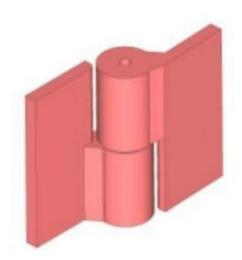
➤ Height: 16"

Weight: 480 LBS

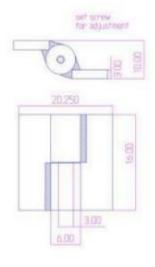
> Bearing Type: Needle bearings and a thrust bearing

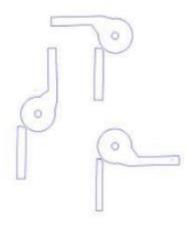
> Finish: Primer coated

Service: Heavy Duty



Price: £ 4941







## **Kiesler Machine Inc**

## **Contact Info:**

info@kieslermachine.uk

Smoother Than The Rest Guaranteed!

Data Provided For Reference Only.